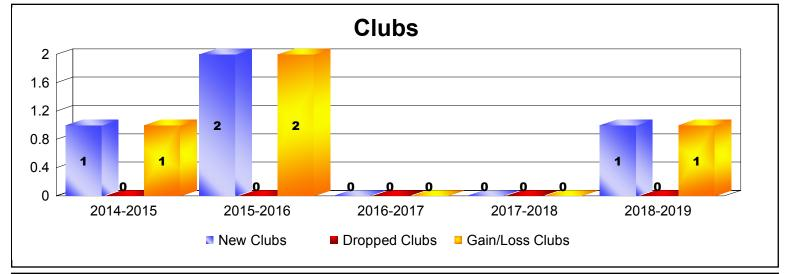
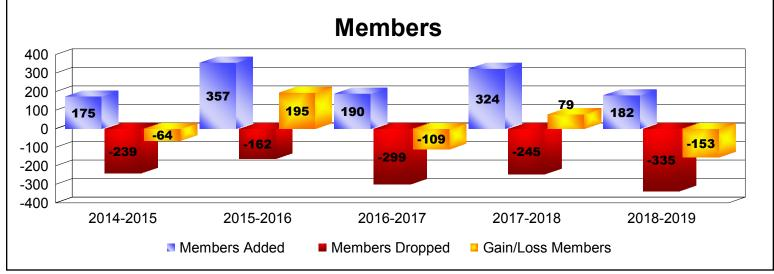
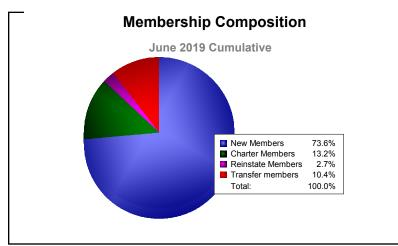
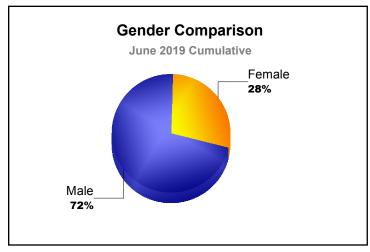
District 105CE As of June 2019 Cumulative

Year	New Clubs	Dropped Clubs	Gain/ Loss Clubs	New Members	Charter Members	Reinstate Members	Transfer Members	Total Member Added	Total Members Dropped	Gain/ Loss Members
2014-2015	1	0	1	137	23	3	12	175	-239	-64
2015-2016	2	0	2	190	148	0	19	357	-162	195
2016-2017	0	0	0	150	9	7	24	190	-299	-109
2017-2018	0	0	0	284	2	16	22	324	-245	79
2018-2019	1	0	1	134	24	5	19	182	-335	-153
Average	1	0	1	179	41	6	19	246	-256	-10









MBR0065 Page 1 of 1 10/3/2019 3:10:49PM